

INTRODUCTION

CASTLE MASTER

High in one tower of Castle Eternity, time seeps away for your captive twin. If rescue fails, you are both doomed to become spirit slaves of Magister the Castle Master, who waits to steal your souls!

Decipher the clues, open the drawbridge, maintain your strength against each and every guardian spirit. Three potions, ten keys and a plague of hazards may be encountered as you trespass behind locked doors, explore secret tunnels, descend into caverns or stumble upon treasure and terror. But should you fail ... fear is forever!

ACKNOWLEDGEMENTS

CASTLE MASTER featuring 11:13 NO. 12"

Developed by Incentive Software - a subsidiary of New Dimension International Ltd.

Concept and Design by: Ian Andrew

Programmed by: Chris Andrew, Paul Gregory and Sean Ellis

Graphics by: Mike Salmon and Team 7

Story & Cryptic Clues by: Mel Croucher

Music by: Teque Software Development

Cover Artwork by: David Wyatt

Typography by: Starlight Graphics

Additional contributions by: Andy Tait, Helen Andrew, Mary Moy, Anita Bradley,

Ursula Taylor, Kev, André and Paul



Published by Domark Ltd., Ferry House, 51-57 Lacy Road, London SW15 IPR. Tel: 01-780 2224 (081-780 2224 from 1st May '90)

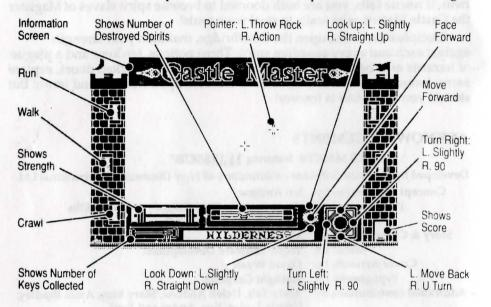
THE COLD is a registered trade mark of Incentive Software.

©1990 New Dimension International Ltd. The enclosed software product, all associated artwork and documentation is copyrighted. All rights are reserved. Unauthorised copying, hiring, lending, performance and broadcasting are strictly prohibited. New Dimension International Ltd., Zephyr One, Calleva Park, Aldermaston, Berkshire RG7 4QW

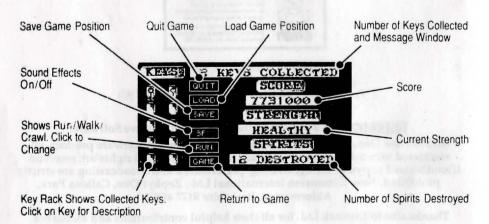
Thanks also to Domark Ltd. for all their helpful contributions and assistance.

MOUSE CONTROLS (AMIGA, ATARI ST & IBM PC ONLY)

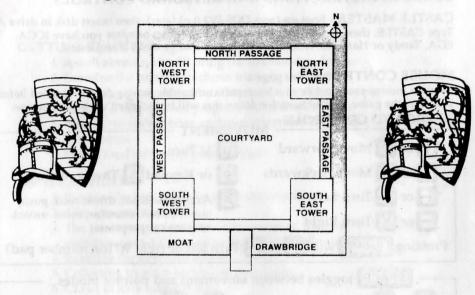
Either mouse button to operate funtion - unless specified L(Left) or R(Right)



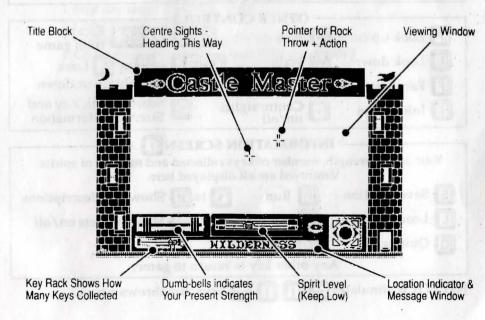
MOUSE CONTROLS FOR THE INFORMATION SCREEN



CASTLE ETERNITY BASIC LAYOUT



SCREEN INFORMATION



IBM PC AND COMPATIBLES

LOADING INSTRUCTIONS AND KEYBOARD CONTROLS

CASTLE MASTER,- Boot up from DOS (V2.0 or later), then insert disk in drive A. Type CASTLE, then press return. Select which graphics adapter you have (CGA, EGA, Tandy or Hercules) from the menu, and change disks if requested.

MOUSE CONTROLS - See page 4

To use a mouse you must have a Microsoft compatible mouse driver installed before you start the game. Instructions for doing this will be included with your mouse.

KEYBOARD CONTROLS MOVEMENT
or Move Forward U U Turn
or K Move Backwards or Keypad 5 Throw rock
or I Turn Left Action (will eat, drink, read, push, move, collect, examine, open, unlock or use as appropriate)
Pressing SHIFT with or Turn left or right 90° (on number pad)
SPACE toggles between movement and pointer modes
or Move pointer up or Move pointer left
or Move pointer down or Move pointer right
OTHER CONTROLS -
P Look up R Run CTRL + ESC Escape from game
L Look down W Walk SHIFT + P or L Look
F Face forward C Crawl straight up or down
Info screen Centre sights Score, Spirit, Key and Strength information
INFORMATION SCREEN [] —
Your score, strength, number of keys collected and number of spirits destroyed are all displayed here.
S Save position R Run 1 to Show key descriptions
Load position W Walk F Sound effects on/off
Q Quit game C Crawl
Any other key to return to game.
IOYSTICK simulates

HINTS AND TIPS

GETTING STARTED

- 1. A well aimed rock will bring the drawbridge down.
- 2. Examine the hanging pictures to study the clues.
- 3. Spirits can be exorcised by some accurate rock throwing.
- 4. Making a map of your progress will aid orientation.
- It is best to walk within enclosed chambers and to run when outside or in corridors.
- 6. Eating food will boost your strength.

GENERAL HINTS

- 1. Examine locked doors for more information.
- 2. Alas, you cannot swim.
- 3. The remaining spirits' power increases all the time. You will be over-powered if the spirit level reaches maximum.
- 4. Examine the keys you collect.
- 5. Collecting treasure will boost your score.
- 6. Crawl to look under things.
- 7. Look out for the Magic Potions.

TARGETS FOR ADVANCED PLAYERS

- 1. First day target 1,000,000 points.
- 2. Complete the game!
- 3. Complete the game playing the alternative character.
- 4. Go for maximum score (at least 7,500,000 points).

IBM PC AND COMPATIBLES

CASATA MANAGEMENT SALL CHEN STANDARD CONTRACTOR OF THE PARTY OF THE PA	
I. A well aimed each util bring the drawbishpy down	
MADDAE CONTROLLED the transpling part over 10 states of transport 1000 320 COM	
A Course and Designation of the second second second second that second is	
It is been in wall, to true applicant chambers and in the control of	
Eller Classes Forward Appendicts took the book ground in	
The Mark Brewnis of the Reput Children Latines	
- Car 2 Dan Coll representat respektionals bedankaninged of park	
2. The rescaling spoker passes increases all the land.	
Private Street and Street Street Street Street Street Street Street Street Street	
The Parish to the control and the great settlets?	
A Country took and the strongs and the strong send of the strong send send send send send send send send	
ALL THE STORY AND SHOULD BE STOLEN TO SEE STOLEN	
Contracting major record of 200 MG Billion L.	
THE RESERVE OF THE PERSON SERVED SERV	